

The Hanse series housings from BOXEXPERT are made of ABS plastic with or without connection terminal. Due to their robust construction, they are suitable for both indoor and outdoor use. The housing serves perfectly as a cable junction box and can be mounted quickly and easily on walls or ceilings. Due to the metric knock-outs, cable entry via the sealing diaphragms included in the scope of delivery is possible without special tools.

Terminal Junction Boxes

SERIES HANSE - IP66

■ Protection degree

Impact resistance

Operating temperature

Housing material

Colour

Set consisting of

IP66 (IP55 without sealing plug)

-25°C...+40°C ABS, halogen-free

Light grey, RAL 7035

Base, cover with rubber gasket, (connection terminal), mounting screws (stainless steel V2A), sealing plugs, sealing diaphragm







H01: Without terminal - H02: With terminal



TERMINAL TYPE

DIMENSIONS (mm)













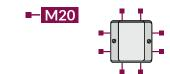




BXPKABS888853-H01 BXPKABS888853-H02





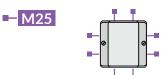


incl. 4 x M20 grommet Ø6-13mm

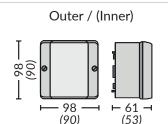
Outer / (Inner) 88 **⊢** 88 **⊣ ⊢** 53 **+** (80)(36)

BXPKABS989861-H01 BXPKABS989861-H02



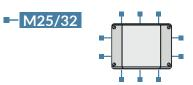


incl. 4 x M25 grommet Ø9-17mm



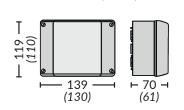
BXPKABS11913970-H01 BXPKABS11913970-H02

5 poles ≤6mm² - 32A - AC400V 3~ ≥10mm² - 50A - AC250V 1~



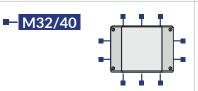
incl. 3 x M32 grommet Ø9-23mm

Outer / (Inner)

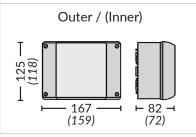


BXPKABS12516782-H01 BXPKABS12516782-H02

5 poles ≤10mm² - 50A - AC400V 3~ ≥16mm² - 65A - AC250V 1~

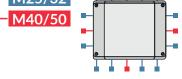


incl. 3 x M32 grommet Ø9-23mm

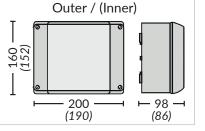


BXPKABS16020098-H01 BXPKABS16020098-H02





incl. 3 x M40 grommet Ø17-30mm





This wall cabinet housing made of ABS is suitable for both indoor and outdoor use. It is easy to use and very quick to install.

The integrated inner hinge can be installed on both sides of the housing and opens the cover like a door. This allows post-processing

to take place inside the housing without problems and without having to put the cover aside. Due to its 30% thicker outer walls the housing has a high impact resistance of IK10. In addition the housing has a high water and dust proof performance of IP 67.

This series is a cost-effective alternative to all sheet steel wall cabinets.

Wall Hinge Housing

SERIES PERLE - IP67

■ Protection dearee IP67

■ Impact resistance IK10

-40 to +80°C UL94HB Operating temperature

 Housing material ABS

■ Colour

Light grey, RAL 7035

■ Set consisting of





Base, cover with PUR seal, mounting screws, internal hinge





BXPFAG360270160-P01



BXPFAG540270160-P01

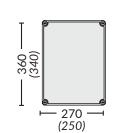


BXPFAG540360160-P01

Internal hinge connection on both sides 4 x cover screws 70 x Screw domes in base 4 x Flange connection pre-stamping (2 x 210mm*80mm, 2 x 290mm*80mm) Internal hinge connection on both sides 6 x cover screws 116 x Screw domes in base 6 x Flange connection pre-stamping (6 x 210mm*80mm)

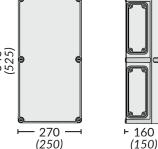
Internal hinge connection on both sides 6 x cover screws 120 x Screw domes in base 6 x Flange connection pre-stamping (2 x 290mm*80mm, 4 x 210mm*80mm)



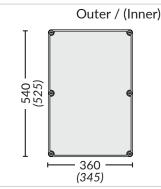


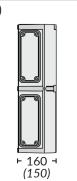


Outer / (Inner)









Realized by lilocrea.fr - 2019

DIMENSIONS